Lithium Manganese Dioxide Battery (Li/MnO₂)



LITHIUM MANGANESE DIOXIDE BATTERY

Safety Instructions

This battery contains lithium, organic solvents, and other combustible materials. For this reason, improper handling of the battery could lead to distortion, leakage*, overheating, explosion, or fire, causing bodily injury or equipment trouble. Please observe the following instructions to prevent accidents.

(* Leakage is defined as the unintentional escape of a liquid from a battery.)

<u>/</u> Warnings – Handling

Never swallow.

Always keep the battery out of the reach of infants and young children to prevent it from being swallowed. If swallowed, consult a physician immediately.

Never charge.

The battery is not designed to be charged by any other electrical source. Charging could generate gas and internal short-circuiting, leading to distortion, leakage, overheating, explosion, or fire.

Never heat.

Heating the battery to more than 100 deg. C* could increase the internal pressure, causing distortion, leakage, overheating, explosion, or fire. (* Consult Maxell regarding heat resistant coin type lithium manganese dioxide batteries.)

Never expose to open flames.

Exposing to flames could cause the lithium metal to melt, causing the battery to catch on fire and explode.

Never disassemble the battery.

Do not disassemble the battery, because the separator or gasket could be damaged, leading to distortion, leakage, overheating, explosion, or fire.

Never reverse the positive and negative terminals when mounting.

Improper mounting of the battery could lead to short-circuiting, charging or forced-discharging. This could cause distortion, leakage, overheating, explosion, or fire.

Never short-circuit the battery.

Do not allow the positive and negative terminals to short-circuit. Never carry or store the battery with metal objects such as a necklace or a hairpin. Do not take multiple batteries out of the package and pile or mix them when storing. Otherwise, this could lead to distortion, leakage, overheating, explosion, or fire.

Never weld the terminals or weld a wire to the body of the battery directly.

The heat of welding or soldering could cause the lithium to melt, or cause damage to the insulating material in the battery. This could cause distortion, leakage, overheating, explosion, or fire. When soldering the battery directly to equipment, solder only the tabs or leads. Even then, the temperature of the soldering iron must be below 350 deg. C and the soldering time less than 5 seconds. Do not use a soldering bath, because the circuit board with battery attached could stop moving or the battery could drop into the bath. Moreover do not use excessive solder, because the solder could flow to unwanted portions of the board, leading to a short-circuit or charging of the battery.

Never use different batteries together.

Using different batteries together, i.e. different type or used and new or different manufacturer could cause distortion, leakage, overheating, explosion, or fire because of the differences in battery property. If using two or more batteries connected in series or in parallel even same batteries, please consult with Maxell before using.

Never allow liquid leaking from the battery to get in your eyes or mouth.

Because this liquid could cause serious damage, if it does come in contact with your eyes, flush them immediately with plenty of water and consult a physician. Likewise, if the liquid gets in your mouth, rinse immediately with plenty of water and consult a physician.

Keep leaking batteries away from fire.

If leakage is suspected or you detect a strong odor, keep the battery away from fire, because the leaked liquid could catch on fire.

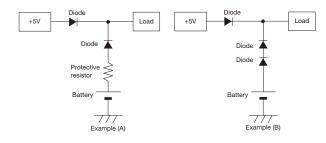
Never touch the battery electrodes.

Do not allow the battery electrodes to come in contact with your skin or fingers. Otherwise, the moisture from your skin could cause a discharge of the battery, which could produce certain chemical substances causing you to receive a chemical burns.





This is a primary battery and cannot be charged. If used in memory or RTC back-up applications, be sure to use diodes to prevent charging from the main power source or other batteries, and a protective resistor to regulate the current as shown in the figure below. Note that the points described below should be taken into careful consideration when selecting diodes and protective resistors.



Supplied voltage to load

Because a diode and a resistor generate the voltage drop on operating, please take into consideration these voltage drops for supplied voltage to load.

Using diodes to prevent charging

Please choose diodes with leak current as small as possible. Please keep the charged capacity due to leak current to within 1% of nominal capacity.

Using and	setting	protective
resistors		

A protective resistor is used to prevent the battery from being charged by large surges of current during diode failure. Please set the resistor so that the maximum current shown in the right table is not exceeded. For example, say a CR2032 battery is used in sample circuit (A) in combination with a main power source 5 volt. Since the permitted charge current is 10mA and this battery's voltage is 3V, let the resistor be

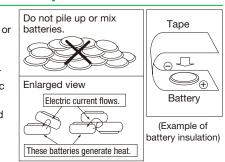
R≥(5V-3V)/10mA=0.2k ohm, meaning that at least 0.2k ohm is required.

Type	Maximum Current	
CR2450HR	15mA	
CR2450HR-Ex	15mA	
CR2050HR	10mA	
CR2450	15mA	
CR2430	15mA	
CR2032H	10mA	
CR2032	10mA	
CR2025	10mA	
CR2016	10mA	
CR1632	4.0mA	
CR1620	4.0mA	
CR1616	2.5mA	
CR1220	3.0mA	
CR1216	2.5mA	
CR1025	2.5mA	
CR17450	20mA	
CR17335	20mA	

Note: If the diodes broke down, it is necessary for safety to replace them as soon as possible even though using a protective resistor. Considering the trouble of diodes and resistors, other safety measures should be incorporated in the circuit design.

🕂 Warnings – Disposal

The battery may be regulated by national or local regulation. Please follow the instructions of proper regulation. As electric capacity is left in a discarded battery and it comes into contact with other metals, it could lead to distortion, leakage,



overheating, or explosion, so make sure to cover the (+) and (-) terminals with friction tape or some other insulator before disposal.

<u> Caution</u> — Handling/Storage

Never expose the battery to ultrasonic sound.

Exposing the battery to ultrasonic sound may cause short-circuiting because the inside material is broken into pieces, leading to distortion, leakage, overheating, explosion, or fire.

Never subject the battery to severe shock.

Dropping, throwing or stomping on the battery may cause distortion, leakage, overheating, explosion, or fire.

Never short-circuit the battery while installing into equipment.

Please be careful when installing the battery not to short-circuit it with metal portions of the equipment.

Use the correct battery suitable for the equipment.

The battery may not be suitable for the specific equipment due to the using conditions or type of equipment. Please select the suitable battery according to the handling instructions of the equipment.

Never use or leave the battery in a hot place such as under the direct rays of the sun or in a car in hot weather.

If you do, this may cause distortion, leakage, overheating, explosion, or fire.

Never allow the battery to come in contact with water.

If it does, this may cause the battery to rust or lead to distortion, leakage, overheating, explosion, or fire.

■ Never store the battery in a hot and highly humid environment. Doing so may cause the performance of the battery to deteriorate. In certain environments, this may lead to distortion, leakage, overheating, explosion, or fire.

Keep contact pressure more than 2N.

The battery voltage may be lower than intended value because of poor contact condition, please keep contact pressure more than 2N for suitable contact resistance.

Heat Resistant Coin Type Lithium Manganese Dioxide Battery

Overview

Maxell's original sealing technology and highly heat-resistant material expands operating temperature range remarkably, making the batteries supremely suitable for automobile applications — for powering TPMS (Tire Pressure Monitoring System) sensors, for example.

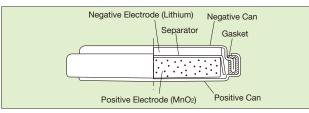
Features

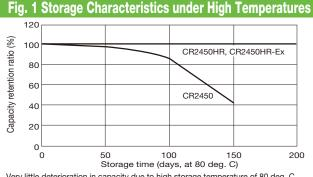
■ Wide operating temperature range: -40 deg. C to +125 deg. C CR2450HR-Ex batteries can even be used at temperatures up to 150 deg. C, depending on other conditions*.

- Superior leak-resistant characteristics even under high temperature and acceleration.
- Can be used even under 2000G, which is equivalent to driving at 300km/h.
- Electric characteristics are maintained after long periods of exposure to high temperature and humidity.

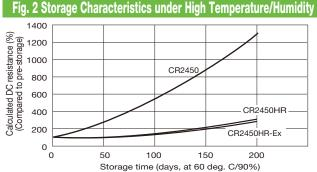
*When using at temperatures exceeding 85 deg. C, please consult Maxell in advance for conditions of use.





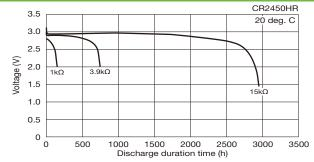


Very little deterioration in capacity due to high storage temperature of 80 deg. C, compared to other CR batteries.



Very little deterioration in internal resistance due to high humidity (60 deg. C/90%RH), compared to other CR batteries.

Fig. 3 High Rate Discharge Characteristics



UL Recognized Components

The heat resistant coin type lithium manganese dioxide battery is a UL (Underwriters Laboratories Inc.) recognized component. (Technician Replaceable)

Recognized model: CR2450HR, CR2050HR Certification Number: MH12568

Applications

- TPMS (Tire-Pressure Monitoring System)
- ETC (Electronic Toll Collection System)
- Communication Tags
- Set-Top Boxes
- OA Machines (Fax, Copiers, Printers)
- Notebook PCs
 Desktop PCs
- Medical Instruments, Cash Registers
- FA Instruments (Measuring Instruments, Onboard Microcomputers, Sensors)
- Electronic Meters (Water, Gas, Electricity)

Products

Model		CR2450HR	CR2450HR-Ex	CR2050HR
Nominal Voltage (V)		3	3	3
Nominal Capacity (mAh)**		550	525	350
Nominal Discharge Current (mA)		0.2	0.2	0.2
Operating Temperature Range (deg. C)		-40 to +125	-40 to +125 (max.150)	-40 to +125
Acceleration Resistance		Max. 2000G***	Max. 2000G***	Max. 2000G***
Dimensions*	Diameter (mm)	24.5	24.5	20.0
Dimensions	Height (mm)	5.0	5.0	5.0
Weight (g)*		6.8	6.8	4.1

* Dimensions and weight are for the battery itself, but may vary depending on terminal specifications and other factors.

** Nominal capacity indicates duration until the voltage drops down to 2.0V when discharged at a nominal discharge current at 20 deg. C.

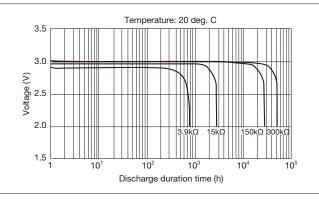
*** Equivalent to acceleration when driving at 300km/h, when attached to a 17-inch wheel.

 Data and dimensions are just reference values. For further details, please contact your nearest Maxell dealer or distributor.

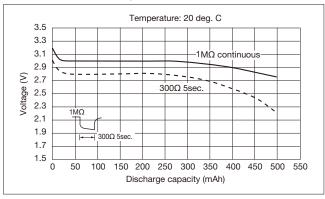


CR2450HR (550mAh)

Discharge Characteristics



Pulse Discharge Characteristics

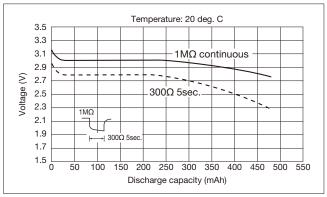


CR2450HR-Ex (525mAh)

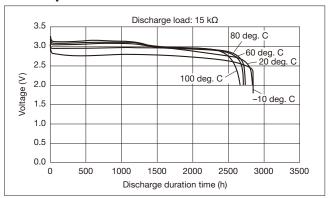
Discharge Characteristics

Composition Temperature: 20 deg. C 3.5 3.6 3.6 3.9 2.5 3.9 2.0 3.9 1.5 10¹ 1.0 10² 1.0 10⁴ 1.5 10⁴ 1.5 10⁴

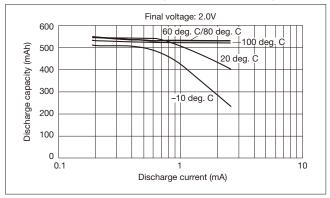
Pulse Discharge Characteristics



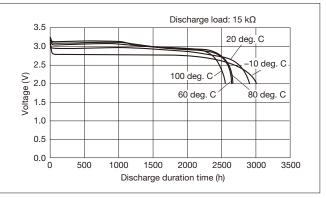
Temperature Characteristics



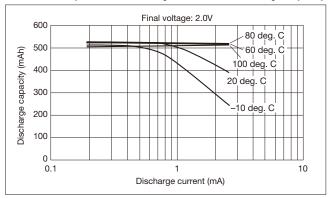
Relationship between Discharge Current and Discharge Capacity



Temperature Characteristics

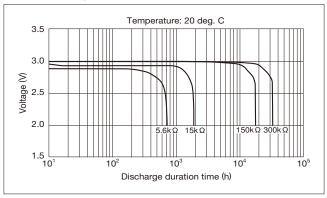


Relationship between Discharge Current and Discharge Capacity

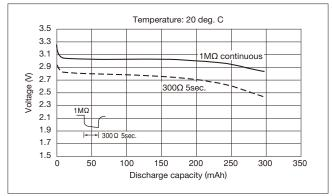


CR2050HR (350mAh)

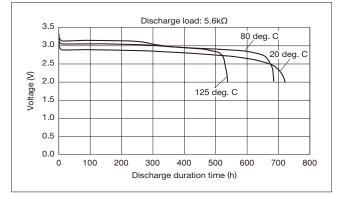
Discharge Characteristics



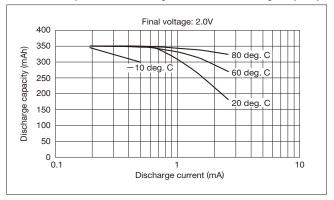
Pulse Discharge Characteristics



Temperature Characteristics

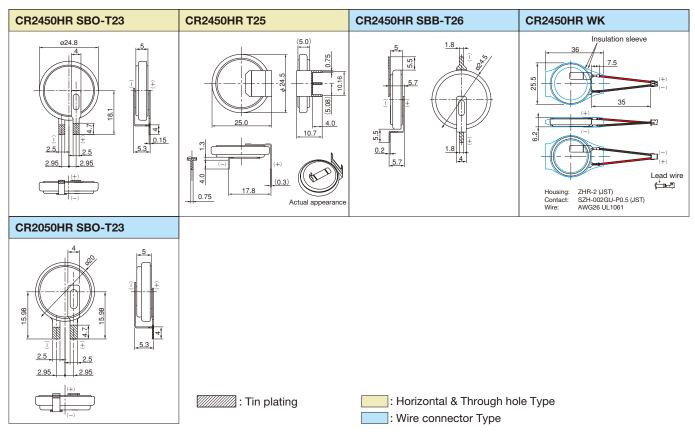


Relationship between Discharge Current and Discharge Capacity



C R

External Dimensions with Terminals and Wire Connectors (unit : mm)



Some transportation regulations have been recently revised and will come into effect after Jan. 1, 2013. Revised UN recommendations require cells and batteries to be manufactured under a quality management program. This requirement has been incorporated into the IMDG Code and ICAO TI/IATA DRG. Maxell factories have been certified for ISO 9001 and therefore meet this requirement.

- 1) Transportation except by air: Actual operation is the same as before. (see ref.)
- 2) Air transportation: Former packing instructions 965 and 968 have been divided into Section I (class 9 dangerous goods) and Section II (exempt from class 9 dangerous goods). The revised packing instructions consist of Section IA, Section IB and Section II. Section IA (class 9 dangerous goods) is almost the same as the former Section I. Former Section II is divided into Section IB (class 9 dangerous goods) and Section II (exempt from class 9 dangerous goods). The new Section IB covers items that were formerly exempted from regulation but which must be shipped as class 9 dangerous goods from 2013. A summary is shown in the following table. Please use updated IATA regulations (54th edition and later) to confirm details.

Section		Section II		Section IB	Section IA
Lithium Metal Content		Cell: ≤ 0.3 g Battery: ≤ 0.3 g	Cell: ≤ 1.0 g Battery: ≤ 2.0 g	Cell: ≤ 1.0 g Battery: ≤ 2.0 g	Cell: > 1.0 g Battery: > 2.0 g
Package Limits	Quantity	N/A	≤ 2 batteries or≤ 8 cells	> 2 batteries or > 8 cells	N/A
	Weight	2.5 kg net weight	N/A	2.5 kg gross weight Passenger and cargo aircraft	2.5 kg net weight (Pass.) 35 kg net weight (Cargo)
Classification		Exempted		Class 9	
Packaging		1.2 M d		drop test	UN performance packaging
Labels		CAUTION: Law and the starting the starting of the starting the starting of the starting the starting of the starting the starting of the starting of the starting the starting of the st		Note 2)	
Documents		Invoice (Air Waybill) Additional document		Air Waybill Additional document	Declaration for DG Air Waybill
Training		Adequate instructions		DG training	

Technical Instructions for lithium metal batteries (PI 968)

Note 1): Handling label Note 2): Class 9 hazardous label

Note 3): Cargo aircraft only label 1) For USA: Label is required for Section IB or Section IA.

2) Not for USA: Label is required for Section IA and over 2.5 kg of packing weight.

Technical Instructions for lithium ion batteries (PI965)

Section		Section II		Section IB	Section IA
Watt Hour Rating		Cell: ≤ 2.7 Wh Battery: ≤ 2.7 Wh	Cell: ≤ 20 Wh Battery: ≤ 100 Wh	Cell: ≤ 20 Wh Battery: ≤ 100 Wh	Cell: > 20 Wh Battery: > 100 Wh
Package Limits	Quantity	N/A	≤ 2 batteries or≤ 8 cells	> 2 batteries or > 8 cells	N/A
	Weight	2.5 kg net weight	N/A	10 kg gross weight Passenger and cargo aircraft	5 kg net weight (Pass.) 35 kg net weight (Cargo)
Classification		Exempted		Class 9	
Packaging		1.2 M c		drop test	UN performance packaging
Labels		CAUTION Line Line Line Market Market Market Line		a definition of the second sec	9 Recently the second s
Documents		Invoice (Air Waybill) Additional document		Air Waybill Additional document	Declaration for DG Air Waybill
Training		Adequate instructions		DG training	

Note 4): Cargo aircraft only label: Label is required for Section IA and over 2.5 kg of packing weight.

(Ref.)

Except air transportation, the necessary requirements to transport lithium metal batteries or lithium ion batteries as exempted from class 9 dangerous goods (non-restricted goods) are as follows;

1. The minimum requirements to transport lithium metal batteries;

- 1) For a lithium metal or a lithium alloy cell, the lithium content must not be more than 1 g. For a lithium metal or lithium alloy battery, the aggregate lithium content must not be more than 2 g.
- 2) Each cell or battery must be of the type proven to meet the requirement of each test in the UN Manual of Tests and Criteria, 5th revised edition, Part III, sub-section 38.3.
- 3) A battery handling label must be displayed on each package. A telephone number must be printed on the label for additional information.
- 4) Each consignment must be accompanied by a document for transport with an indication that: the package contains lithium metal cells or batteries; the package must be handled with care and that a flammability hazard exists if the package is damaged; special procedure should be followed in the event that the package is damaged, to include inspection and repackaging if necessary; and a telephone number for additional information.
- 5) Each package must be capable of withstanding a 1.2 m drop test.

2. The minimum requirements to transport lithium ion batteries;

- 1) For lithium ion cells, the Watt-hour rating is not more than 20 Wh. For lithium ion batteries, the Watt-hour rating is not more than 100 Wh. The Watt-hour rating must be marked on the outside of the battery case except for batteries manufactured before January 1, 2009.
- 2) Each cell or battery is of the type proven to meet the requirement of each test in the UN Manual of Tests and Criteria, 5th revised edition, Part III, sub-section 38.3.
- 3) A battery handling label must be displayed on each package. A telephone number must be printed on the label for additional information.
- 4) Each consignment must be accompanied by a document for transport with an indication that:
- the package contains lithium ion cells or batteries;

the package must be handled with care and that a flammability hazard exists if the package is damaged;

special procedure should be followed in the event the package is damaged, to include inspection and repackaging if necessary; and a telephone number for additional information.

5) Each package must be capable of withstanding a 1.2 m drop test.

Maxell will provide certificates for 1) and 2) as the need arises. Documentation for 3) and 4) needs to be prepared by the customer. If our package is used for transport, Maxell will provide the certificate for 5) as the need arises. However, if the customer's package is used, the customer must confirm the package can withstand a 1.2 m drop test. Furthermore, even if our package is used for transport, the telephone number printed on the label must be changed to that of the sender (customer).

ISO 14001

The Maxell group has been certified for the ISO14001 Environmental Management System and has made efforts to reduce environmental impacts throughout the product lifecycle.



ISO14001 Hitachi Maxell, Ltd. Certificate No.: EC97J1148 Registration Date: December 24, 1997 Recertification Date: December 15, 2011 Certificate Expiry: December 14, 2014 Scope of Registration: Development, design, manufacture, sales and related services of information media, batteries, parts, devices and electronic appliances

ISO9001









ISO9001 HITACHI MAXELL, LTD. ENERGY DIVISION LITHIUM ION BATTERY DEPARTMENT Certificate Number: JQA-3029 Registration Date: January 29, 1999 Last Renewal Date: December 27, 2011 Expiry Date: December 26, 2014 Scope of Registration: The design/development and the manufacture of cylindrical alkaline battery, silver oxide battery, alkaline button battery, manganese dioxide lithium battery (coin type and cylindrical type), thionyl chloride lithium battery, manganese dioxide lithium rechargeable battery, titanium carbon lithium rechargeable battery and coin type lithium rechargeable battery.

Scope of Registration:

- The design/development and manufacture of lithium-ion rechargeable battery.
- The design/development and manufacture (outsources) of lithium-ion rechargeable battery.

ISO/TS 16949



ISO/TS16949 HITACHI MAXELL, LTD. ENERGY DIVISION MICRO BATTERY DEPARTMENT ONO WORKS Certificate Number: JQA-AU0078 Registration Date: January 7, 2005 Last Renewal Date: January 7, 2011

Expiry Date: January 6, 2014

Remote Supporting Functions: MAXELL EUROPE LTD. MAXELL CORPORATION OF AMERICA

Scope of Registration: The design/development and manufacture of manganese dioxide lithium batteries (coin type) for automobile use.

maxell

NORTH AMERICA / SOUTH AMERICA

Maxell Corporation of America

Main Office: 3 Garret Mountain Plaza, 3rd Floor, Suite #300, Woodland Park, NJ 07424, U.S.A. Tel: (+1) 973-653-2400 Fax: (+1) 973-653-2450 Web Site: http://www.maxell-usa.com/

EUROPE

Maxell Europe Ltd.

European Headquarters & UK Sales Office: Whitebrook Park, Lower Cookham Road, Maidenhead, Berkshire SL6 8YA, UK Tel: (+44) 1628-41-2012 Fax: (+44) 1628-41-2010 E-mail: hq@maxell.eu.com (European Headquarters) sales@maxell.eu.com (UK Sales Office) Web Site: http://www.maxell.eu.com

German Branch: Mollsfeld 2 40670 Meerbusch Germany Tel: (+49) 2159-913-0 Fax: (+49) 2159-913-150 E-mail: mdg@maxell.eu.com

ASIA

Hitachi Maxell Global, Ltd.

Main Office: Suites 807-811, 8th Floor, South Tower, World Finance Centre, Harbour City, 17 Canton Road, Kowloon, Hong Kong Tel: (+852) 2730-9243 Fax: (+852) 2735-6250 E-mail: maxell@maxell.com.hk Web Site: http://www.maxell.com.hk/

Vietnam Office: Room No. 15, Mezzanine Floor, Sun Wah Tower, 115 Nguyen Hue Boulevard, District 1, Ho Chi Minh City, Vietnam Tel: (+84) 8-3821-9183 Fax: (+84) 8-3821-9181 E-mail: maxellvn@saigonnet.vn

Canada Branch:

237 Romina Drive, Suite 200 Concord, Ontario L4K 4V3, Canada Tel: (+1) 905-669-8107 Fax: (+1) 905-669-8108 Web Site: http://www.maxellcanada.com/

French Branch: 15 Rue Des Oziers PA Du Vert Galant, BP 97091, St Ouen L'Aumone 95 052 Cergy-Pontoise Cedex, France Tel: (+33) 1-3424-8811 Fax: (+33) 1-3075-5677 E-mail: mfrinfo@maxell.eu Italian Branch: Via Dante 2 21100 Varese, Italy Tel: (+39) 03-3228-1959

Fax: (+39) 03-3228-8691 E-mail: info@maxell.eu Hungarian Branch: Magyarorszagi Fioktelepe H-1095 Budapest Mariassy Utca 7 Hungary Tel: (+36) 1-464-3800 Fax: (+36) 1-464-3801 E-mail: mhu@maxell.eu

Maxell (Shanghai) Trading Co., Ltd.

Fax: (+86) 21-3330-4001 E-mail: maxell@maxell.net.cn

http://www.maxell.com.cn/

Tel: (+86) 10-8587-0215 Fax: (+86) 10-8587-0238

Tel: (+86) 755-8280-5220 Fax: (+86) 755-8280-5695

http://www.maxell.com.tw/

E-mail: maxell@maxell.net.cn

Maxell (Shenzhen) Trading Co., Ltd. Room 1707, Golden Central Tower 17F, Jintian Road, Futian District, Shenzhen

14F, No. 111, Sung Chiang Road, Taipei 104, Taiwan Tel: (+886) 2-2516-5553 Fax: (+886) 2-2516-4804 E-mail: maxell@maxell.com.tw

Main Onlea. 1801, Plaza 336, No.336, Xi Zang Middle Road, Shanghai 200001, China Tel: (+86) 21-3330-3377

1009 Tower3, Beijing International Center, No 38 Dongsanhuan Bei Road, Chaoyang District, Beijing 100026,

Main Office:

Web Site:

China

Beijing Office:

518048, China

Maxell Taiwan, Ltd.

Web Site:

Maxell Asia (Singapore) Pte. Ltd.

Main Office: 10 Anson Road, #25-06, International Plaza, Singapore 079903 Tel: (+65) 6220-9291 Fax: (+65) 6220-6070 Web Site: http://www.maxell.com.sg/

Chennai Office:

C/o NICHE BUSINESS CENTRE. No:10, First Floor, Second Avenue, Harrington Road, Chetpet, Chennai-600031, India Tel: (+91) 44-2836-5152

Mumbai Office:

No. 915, IJIMIMA METROLEX, New Link Road, Malad-West, Mumbai-400064, India Tel: (+91) 22-3212-8193



http://www.maxellpan.com/

Maxell Latin America

Plaza Btesh - Calle 50,

Plaza Blesh - Calle Su, Panama City, Panama Tel: (+507) 269-6291 Fax: (+507) 263-4413 Web Site:

Catalog contents accurate as of February 2013.

Data and dimensions are just reference values. Contents on this catalog are subject to change without notice. Committed to the highest quality assurance management standards as well as responsibility to the environment, Maxell's Batteries production facilities are accredited with both ISO 9001 and ISO 14001 certifications.



Hitachi Maxell, Ltd. 2-18-2, lidabashi, Chiyoda-ku, Tokyo 102-8521 Japan Tel: (+81) 3-3515-8249 Fax: (+81) 3-3515-8305

Visit our website at: biz.maxell.com