

| 776P SERIES



Features

- Smallest Open Top QFN Socket outline in the industry
- Thru hole design
- Robust design built for auto-loading
- Proven contact design tip modified to accommodate land pads
- High performance / low cost achieved through use of carrier loaded stamped contact
- Low actuation force
- Optimal thermal pins for package e-pad



Body Materials	PES, PEI, LCP, or Equivalent
Contact Material	Beryllium Copper Alloy
Contact Plating	Gold
Contact Force	12 grams average
Contact Resistance	200~300 m Ω
Temperature Rating	150°C
Durability	10,000 cycles min.

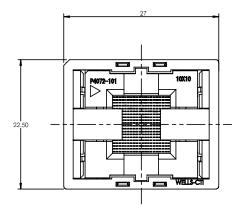
Pitch e (mm)	Pad Count	Pad. Matrix	Package Size (mm)	Part Number
0.50	16	even	4 X 4	776P4016-101
	24	even	4 X 4	776P4024-101
	24	even	4 X 4	*776P4024-102
	28	odd	5 X 5	776P4028-101
	28	odd	5 X 5	*776P4028-102
	32	even	5 X 5	776P4032-101
	32	even	5 X 5	*776P4032-102
	32	even	6 X 6	776P4032-901

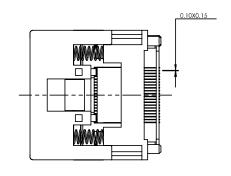


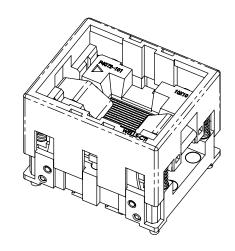
Pitch e (mm)	Pad Count	Pad. Matrix	Package Size (mm)	Part Number
	32	even	6 X 6	*776P4032-902
	36	odd	6 X 6	776P4036-101
	36	odd	6 X 6	*776P4036-102
	40	even	6 X 6	776P4040-101
	40	even	6 X 6	*776P4040-102
	44	odd	7 X 7	776P4044-101
	44	odd	7 X 7	*776P4044-102
	48	even	7 X 7	776P4048-101
	48	even	7 X 7	*776P4048-102
	48	even	8 X 8	776P4048-901
	48	even	8 X 8	*776P4048-902
0.50	52	odd	8 X 8	776P4052-101
	52	odd	8 X 8	*776P4052-102
	56	even	8 X 8	776P4056-101
	56	even	8 X 8	*776P4056-102
	60	odd	9 X 9	776P4060-101
	60	odd	9 X 9	*776P4060-102
	64	even	9 X 9	776P4064-101
	64	even	9 X 9	*776P4064-102
	68	odd	10 X 10	776P4068-101
	68	odd	10 X 10	*776P4068-102
	72	even	10 X 10	776P4072-101
	72	even	10 X 10	*776P4072-102

^{*} With Thermal Pins

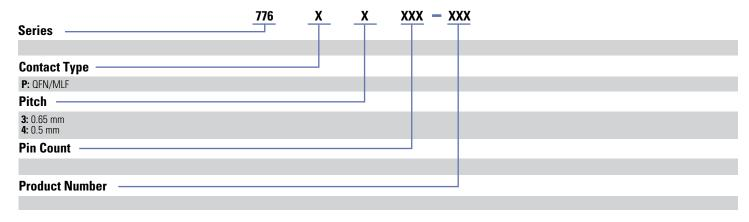
DIMENSIONS AND DIAGRAMS Dimensions in mm (inches)







Page 3



Page 4

Revised 02/06/18

Sensata Technologies, Inc. ("Sensata") data sheets are solely intended to assist designers ("Buyers") who are developing systems that incorporate Sensata products (also referred to herein as "components"). Buyer understands and agrees that Buyer remains responsible for using its independent analysis, evaluation and judgment in designing Buyer's systems and products. Sensata data sheets have been created using standard laboratory conditions and engineering practices. Sensata has not conducted any testing other than that specifically described in the published documentation for a particular data sheet. Sensata may make corrections, enhancements, improvements and other changes to its data sheets or components without notice.

Buyers are authorized to use Sensata data sheets with the Sensata component(s) identified in each particular data sheet. HOWEVER, NO OTHER LICENSE, EXPRESS OR IMPLIED, BY ESTOPPEL OR OTHERWISE TO ANY OTHER SENSATA INTELLECTUAL PROPERTY RIGHT, AND NO LICENSE TO ANY THIRD PARTY TECHNOLOGY OR INTELLECTUAL PROPERTY RIGHT, IS GRANTED HEREIN. SENSATA DATA SHEETS ARE PROVIDED "AS IS". SENSATA MAKES NO WARRANTIES OR REPRESENTATIONS WITH REGARD TO THE DATA SHEETS OR USE OF THE DATA SHEETS, EXPRESS, IMPLIED OR STATUTORY, INCLUDING ACCURACY OR COMPLETENESS. SENSATA DISCLAIMS ANY WARRANTY OF TITLE AND ANY IMPLIED WARRANTIES OF MERCHANTABILITY, FITNESS FOR A PARTICULAR PURPOSE, QUIET ENJOYMENT, QUIET POSSESSION, AND NON-INFRINGEMENT OF ANY THIRD PARTY INTELLECTUAL PROPERTY RIGHTS WITH REGARD TO SENSATA DATA SHEETS OR USE THEREOF.

All products are sold subject to Sensata's terms and conditions of sale supplied at www.sensata.com SENSATA ASSUMES NO LIABILITY FOR APPLICATIONS ASSISTANCE OR THE DESIGN OF BUYERS' PRODUCTS. BUYER ACKNOWLEDGES AND AGREES THAT IT IS SOLELY RESPONSIBLE FOR COMPLIANCE WITH ALL LEGAL, REGULATORY AND SAFETY-RELATED REQUIREMENTS CONCERNING ITS PRODUCTS, AND ANY USE OF SENSATA COMPONENTS IN ITS APPLICATIONS, NOTWITHSTANDING ANY APPLICATIONS-RELATED INFORMATION OR SUPPORT THAT MAY BE PROVIDED BY SENSATA.

Mailing Address: Sensata Technologies, Inc., 529 Pleasant Street, Attleboro, MA 02703, USA

CONTACT US

Americas 480.682.6148 or 480.681.6116